Developing a vector management approach to prevent introduction and spread of marine biofouling invasive species in Newfoundland, Canada

Kyle Matheson, Cynthia H. McKenzie, Terri Wells, Haley Lambert, Ashley Bungay,
Nicole Hynes, Bobbi Rees, Melissa Abbott

19th International Conference on Aquatic Invasive Species

Winnipeg, MB – April 10 – 14, 2016



Aquatic Invasive Species in Newfoundland: Monitoring and Surveys

European Green Crab Vase Tunicate Violet Tunicate Golden Star Tunicate

Invasive Species Research

- Species specific research
- Early Detection
- Developing a rapid response framework



BioInvasions Records (2013) Volume 2, Issue 2: 89–98 doi: http://dx.doi.org/10.3391/bir.2013.2.2.01 © 2013 The Author(s), Journal compilation © 2013 REABIC

Open Access

Research Article

First record of vase tunicate, *Ciona intestinalis* (Linnaeus, 1767), in coastal Newfoundland waters

Philip S. Sargent^{1*}, Terri Wells¹, Kyle Matheson¹, Cynthia H. McKenzie¹ and Don Deibel²




BioInvasions Records (2014) Volume 3, Issue 3: 151-158

doi: http://dx.doi.org/10.3391/bir.2014.3.3.03 © 2014 The Author(s). Journal compilation © 2014 REABIC Open Access

Research Article

Northward expansion of the invasive green algae *Codium fragile* spp. *fragile* (Suringar) Hariot, 1889 into coastal waters of Newfoundland, Canada

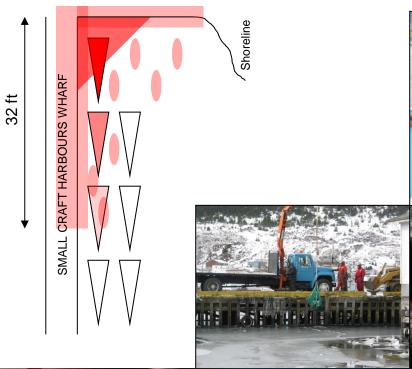
Kyle Matheson*, Cynthia H. McKenzie, Philip Sargent, Mike Hurley and Terri Wells






17 ft

Early Detection / Rapid Response Violet Tunicate, Belleoram Hr 2008, 2009







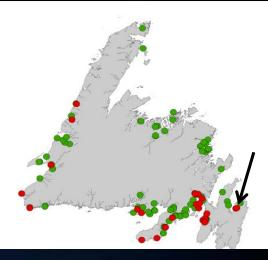
Early Detection / Rapid Response Goldenstar Tunicate, Foxtrap Hr 2011





- Detection (late October)
- Confirmation and extent (early Nov)
- Mitigation planning (mid late Nov)
- Docks Removed (Dec 5-6)
- Post Removal Dive (Dec 9)













Management of Biological Invasions (2016) Volume 7, Issue 1: 87–100 DOI: http://dx.doi.org/10.3391/mbi.2016.7.1.11

© 2016 The Author(s). Journal compilation © 2016 REABIC

Open Access

Proceedings of the 5th International Invasive Sea Squirt Conference (October 29-31, 2014, Woods Hole, USA)

Management in Practice

The development of a rapid response plan to control the spread of the solitary invasive tunicate, *Ciona intestinalis* (Linnaeus, 1767), in Newfoundland and Labrador, Canada

Cynthia H. McKenzie^{1*}, Kyle Matheson¹, Vanessa Reid², Terri Wells¹, Derek Mouland³, Darrell Green⁴, Brooks Pilgrim⁵ and Geoff Perry⁶

Rapid Response

Vase Tunicate, Little Bay 2013

Key Phases:

- Communication
- Detection and Demarcation
- Containment and Risk Assessment
- Mitigation Implementation
- Evaluation





International Maritime Organization Biofouling Guidelines

Terms of Reference – To investigate and evaluate methods/technologies to assess risks of, to minimize extent of, and to respond to vessel biofouling to inform national and/or international policies or guidelines.

The IMO Adopted the 2011 Guidelines for Control and Management of Ships Biofouling to Minimize the Transfer of Invasive Aquatic Species. (Annex 26 Resolution MEPC.207(62) Adopted 15 July 2011)

The IMO Approved the Guidance for Minimizing the Transfer of Invasive Aquatic Species as Biofouling (hull fouling) for Recreational Craft (IMO, 2012, Annex MEPC.1/Circ.792, 12 November 2012).



International Maritime Organization Biofouling Guidelines

Terms of Reference – To investigate and evaluate methods/technologies to assess risks of, to minimize extent of, and to respond to vessel biofouling to inform national and/or international policies or guidelines.

Research needs (12.1) (Annex 26 Resolution MEPC.207 (62))

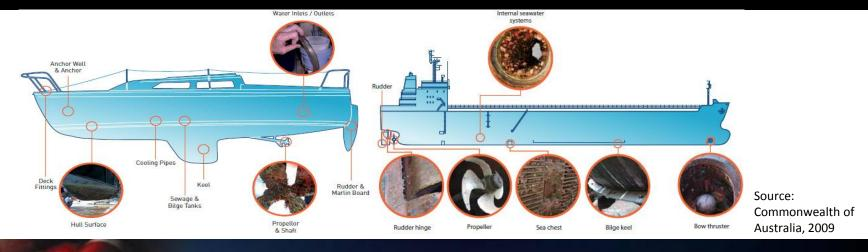
- 1. Minimizing and/or managing both macrofouling and microfouling particularly in niche areas;
- 2. In-water cleaning that ensures effective management of the antifouling system, biofouling and other contaminants, including effective capture of biological material;
- 3. Comprehensive methods for assessing the risks associated with in-water cleaning;
- 4. Shipboard monitoring and detection of biofouling;
- 5. Reducing the macrofouling risk posed by the dry-docking support strips;
- 6. The geographic distribution of biofouling invasive aquatic species;
- 7. The rapid response to invasive aquatic species incursions, including diagnostic tools and eradiation methods.



International Maritime Organization Biofouling Guidelines

Terms of Reference – To investigate and evaluate methods/technologies to assess risks of, to minimize extent of, and to respond to vessel biofouling to inform national and/or international policies or guidelines.

Investigating and Breaking the vector!



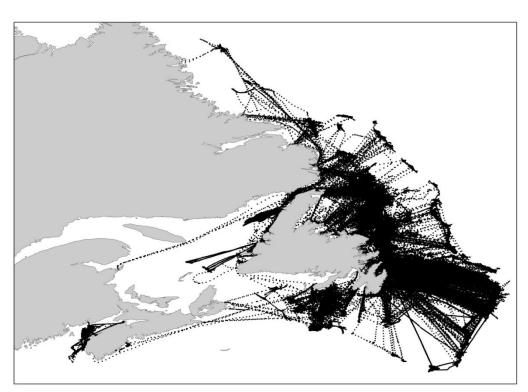


Best Management Practices Identifying Vectors & Pathways

Vectors in Newfoundland:

- Biofouling (vessels < 20 m)
- Ballast water (vessels > 20 m)
- Gear (e.g. traps, nets, cages, holding containers)
- Bilge/wasterwater
- Infrastructure (permanent and semi-permanent)

In NL, it's voluntary, but recommended to remove biofouling from boat, dispose in garbage, rinse and dry boat and gear between locations, drain waste water on land, use antifouling paint.



Movement patterns (n=170) for fishing boats less than 20 m equipped with a VMS, with last port of call listed as Newfoundland. Data obtained from DFO VUE database (2016).



Best Management Practices Communication / Education / Outreach

Aquatic invasive species have been identified as a priority between provincial and federal departments

Our objective is to provide a review of preventative and mitigative strategies to provide guidelines to stakeholders, based on the best information available to prevent the spread and introduction of aquatic invasive species in Newfoundland and Labrador



Communication has already led to many unique preventative opportunities (e.g. surveying barges and docks before movement, removing docks temporarily, shared knowledge from harbour authorities.



Best Management Practices Communication / Education

What is done elsewhere?


State/Province (Country)	M/V	Purpose	Action Taken						dispo	
			What to do?	How Often/When	Checking/ Responsibility		(United		encapsula	
Alberta (CA)	М	Prevent the spread of AIS	Clean and inspect gear and vessel, soak gear in 2% bleach solution, rinse, scrub, or pressure wash; Drain on land; Dry craft and equipment before re-entering a water body	Each time you leave a water body	Must stop at all watercraft inspection		Kingdo			
					stations					
British Columbia (CA)	V	Reduce the spread of AIS	Clean all equipment and vessel; drain onto land; dry fully	As soon boat is removed from the water	Always check before entering or leaving a water body	la in	launching C		Invasive Species Council of British Columbia, 2014	
Manitoba (CA)	M a V b	Help protect Manitoba's waters and resources	Clean, rinse, remove, inspect; Drain all water from motor, live well, bilge, ballast tanks, and bait buckets; dry; dispose in proper areas	Before launching, and after removing, any watercraft or water-related equipment into any Manitoba water body	Report all sightings of invasive species	da sp fa if wa	onsecutive ays in oring or II; >5 days heated ater is oplied first	Government of Manitoba, 2016		

Province/State (Country)	Method	Dry Time	Cleaner/ Disinfectant/ Soap	Reference
(Australia)	In-water hull cleaning system; on land filtration station with UV; scraper			Government of Western Australia, 2013
	Re-sleeve substandard wooden piles with concrete or epoxy resins			Currie et al. 1998
Europe	Dry dock Removal, Mechanically; fouling biota should be removed and destroyed; Flushing of water in docks during peak settlements		Antifouling Paints	Minchin 2009a
	Mechanical cleaning, Scrapping		Copper Salts, Brine Dips	Minchin 2009b
	Jet Washing with freshwater on land, dispose of debris properly,			
	encapsulation of the infected areas		Biobullet	
(United Kingdom)	enclose with Plastic film bags; can add accelerant		sodium hypochlorite, acetic acid, chlorine, or freshwater	Cook et al. 2016
	Apply antifouling paint			






Best Management Practices AIS Regulations





Antifouling Coatings (i.e. Paint)



Canada

Antifouling Sonication



Sonication

- Did not see a large difference between sonication and control plates
 - Too much fouling? Season?Substrate? Species?

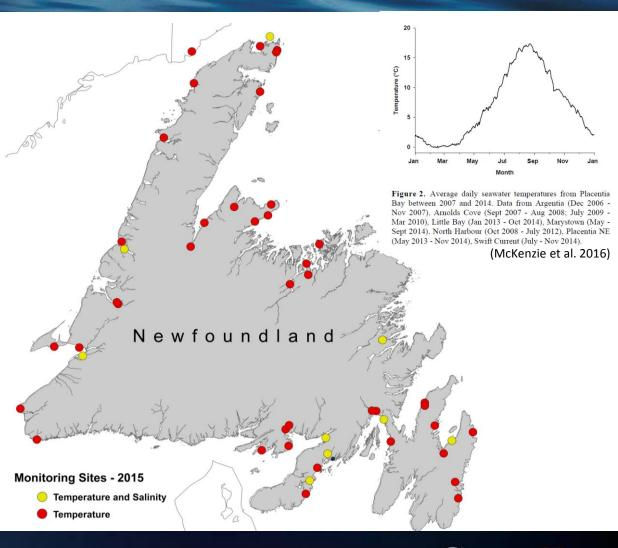
- Future ideas include testing different materials, trying sonication

Control



Environment Parameters Matching / Hotspots








Summary Moving forward

- Continue antifouling research (MSc candidate, Ashley Bungay)
- Continue to distribute and collect temperature/salinity loggers
- Continue to experiment with application of sonication as an antifouling technique
- Increase signage with AIS prevention advice
- Continue to expand our relationship with harbour authorities and resource users





Acknowledgements:

- Fisheries and Oceans Canada
 - AIS Science Program, Science Branch, Oceans, Policy & Economics, FAM, Small Craft Harbours
- Memorial University of Newfoundland
- Provincial Department of Fisheries and Aquaculture
- Harbour Authorities and Towns
- Industry Partners (Aquaculture, Fisheries Union)
- First Nations
- Canadian Centre for Fisheries Innovation CCFI
- Environmental Organizations (ACAP- Humber Valley)
- Parks Canada

